UDU-30206

Duomo Shepherds Crook Surface



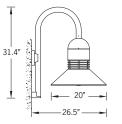


41w COB 1710 Lumens

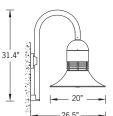
IP55 • Suitable For Wet Locations

IK04 • Impact Resistant

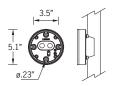
Weight 21.1 lbs











Mounting Detail

Construction

Aluminum

Less than 0.1% copper content – Marine Grade 6060 extruded & LM6 Aluminum High Pressure die casting provides excellent mechanical strength , clean detailed product lines and excellent heat dissipation.

Pre paint

8 step degrease and phosphate process that includes deoxidizing and etching as well as a zinc and nickel phosphate process before product painting.

Memory Retentive -Silicon Gasket

Provided with special injection molded "fit for purpose" long life high temperature memory retentive silicon gaskets.

Maintains the gaskets exact profile and seal over years of use and compression.

Thermal management

LM6 Aluminum is used for its excellent mechanical strength and thermal dissipation properties in low and high ambient temperatures. The superior thermal heat sink design by Ligman used in conjunction with the driver, controls thermals below critical temperature range to ensure maximum luminous flux output, as well as providing long LED service life and ensuring less than 10% lumen depreciation at 50,000

Surge Suppression Standard 10kv surge suppressor provided with all fixtures.

BUG Rating B1 - U3 - G1

Finishing

All Ligman products go through an extensive finishing process that includes fettling to improve paint adherence

UV Stabilized 4.9Mil thick powder coat paint and baked at 200 Deg C. This process ensures that Ligman products can withstand harsh environments. Rated for use in natatoriums.

Inspired by Nature Finishes

The Inspired by nature Finishing is a unique system of decorative powder coating. Our metal decoration process can easily transform the appearance of metal or aluminum product into a wood grain finish.

This patented technology enables the simulation of wood grain, and even marble or granite finish through the use of decorative powder coating.

The wood grain finish is so realistic that it's almost undistinguishable from real wood, even from a close visual inspection. The system of coating permeates the entire thickness of the coat and as a result, the coating cannot be removed by normal rubbing, chipping, or scratching.

The Coating Process
After pre-treatment the prepared parts are powder coated with
a specially formulated polyurethane powder. This powder
provides protection against wear, abrasion, impact and
corrosion and acts as the relief base color for the finalized metal

The component is then wrapped with a sheet of non-porous film with the selected decoration pattern printed on it using special high temperature inks.

This printed film transfer is vacuum-sealed to the surface for a complete thermo print and then transferred into a customized oven. The oven transforms the ink into different forms within the paint layer before it becomes solid. Finally, the film is removed, and a vivid timber look on aluminum remains.

Wood grain coating can create beautiful wood-looking products There are over 300 combinations of designs use. Wood grains can be made with different

Our powder coatings are certified for indoor and outdoor applications and are backed by a comprehensive warranty. These coatings rise to the highest conceivable standard of performance excellence and design innovation.

- Added Benetits

 Resistance to Salt-acid room, accelerated aging

 Boiling water, lime and condensed water resistant

 Anti-Graffiti, Anti-Slip, Anti-Microbial, Anti-Scratch

 Super durable (UV restant)
- TGIC free (non-toxic)

Provided Hardware is Marine grade 316 Stainless steel.

Anti Seize Screw Holes

Tapped holes are infused with a special anti seize compound designed to prevent seizure of threaded connections, due to electrolysis from heat, corrosive atmospheres and moisture.

Crystal Clear Low Iron Glass Lens Provided with tempered, impact resistant crystal clear low iron

glass ensuring no green glass tinge.

Optics & LED

Precise optic design provides exceptional light control and precise distribution of light. i FD CRI > 80

Lumen - Maintenance Life

L80 /B10 at 50,000 hours (This means that at least 90% of the LED still achieve 80% of their original flux)

Compact, screened surface wall mounted fixtures. Two residential-scaled sizes, providing soft downward and vertical illumination.

A wall mounted medium shade decorative lantern with a symmetrical light distribution and a sheppard's crook arm bracket. Developed to compliment the Columbus shepherds crook post top luminaire. Designed for various applications including car parks, precincts, pathways and town centers. Designed for lighting of entrances and footpaths. Custom wattages can be provided to suit customer and Title 24 requirements. (Specify total watts per fixture)

All Ligman fixtures can be manufactured using a special pre-treatment and coating process that ensures the fixture can be installed in natatoriums as well as environments with high concentrations of chlorine or salt and still maintain the 5 year warranty.

Additional Options (Consult Factory For Pricing)



DS - Dark Sky Compliant [No Rings]



UDU-30206

Duomo Shepherds Crook Surface



PROJECT								DAT	ſΕ
QUANTITY		TY	PE		NO	OTE			
ORDERING EXAMPLE UDU - 30206 - 41w - 2 - 1 - W30 - 02 - 120/277v - Options									
UDU-30206									
	LAMP	SHAD	Е	ТОР		LED COLO	OR FINISH COLO	R	VOLTAGE
	41w COB 1710 Lumens	1 - Swept	4	1 - Dome Top		W27 - 2700K W30 - 3000K	01 - BLACK RAL 9011 02 - DARK GREY RAL 7043		120/277v Other - Specify
		2 - Straight		2 - Cone Top		W35 - 3500K W40 - 4000K	03 - WHITE RAL 9003 04 - METALLIC SILVER RAL 9	9006	
							05 - MATTE SILVER RAL 900 06 - LIGMAN BRONZE	6	
							07 - CUSTOM RAL		
							INSPIRED BY NATURE FINISH	IES	
							SW01 - OAK FINISH	100	
							SW02 - WALNUT FINISH		
							SW03- PINE FINISH	9.	
							DF - DOUGLAS FIR FINISH		
							CW - CHERRY WOOD FINISH		
ADDITIONAL C	PTIONS	5					NW - NATIONAL WALNUT FI	NISH	
NAT Natatorium Dated			•				SU01 - CONCRETE FINISH		
NAT - Natatorium Rated DIM - 0-10v Dimming							SU02 - SOFTSCAPE FINISH	CONTRACTO	
DS - Dark Sky Compliant							SU03 - STONE FINISH SU04 - CORTEN FINISH	2000	
							THERE IS AN ADDITION COST FOR THESE FIN		

More Custom Finishes Available Upon Request







Duomo Product Family



- UDU-10177-41w-742lm [ø6.3" 29.7"/28.9"]
- UDU-10187-41w-742lm [ø6.3" 41.7"/41"]
- UDU-70127-41w-742lm [ø6.3" 19"/18.2"]



- UDU-10197-41w-673lm [ø7.3" 31.1"/29.8"]
- UDU-10207-41w-673lm [ø7.3" 43.1"/41.8"]
- UDU-70137-41w-673Im [ø7.3" 20.4"/19.1"]



- UDU-10217 -41w-390lm [ø8.5" 30.5"/30"]
- UDU-10226-41w-390lm [ø8.5" 42.5"/42"]
- UDU-70147-41w-390lm [ø8.5" 19.8"/19.3"]



• UDU-20106-41w-1785lm



Duomo 5

• UDU-20226-41w-1785lm



Duomo 6

• UDU-30123-20w-1376lm



Duomo 7

• UDU-30136-41w-1785lm



Duomo 8

• UDU-30206-41w-1785lm



Duomo 12

• UDU-95036-41w-1785lm