
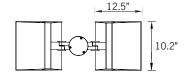
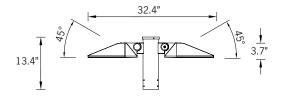
Vekter 6 Double Head Streetlight













Tenon Detail

Construction

Aluminum. Less than 0.1% copper content – Marine Grade 6060 extruded & LM6 Aluminum High Pressure die casting provides excellent mechanical strength , clean detailed product lines and excellent heat dissipation.

Pre paint

deoxidizing and etching as well as a zinc and nickel phosphate process before product painting.

Memory Retentive -Silicon Gasket

Provided with special injection molded "fit for purpose" long life high temperature memory retentive silicon gaskets.

Maintains the gaskets exact profile and seal over years of use and compression.

Thermal management

LM6 Aluminum is used for its excellent mechanical strength and thermal dissipation properties in low and high ambient temperatures. The superior thermal heat sink design by Ligman used in conjunction with the driver, controls thermals below critical temperature range to ensure maximum luminous flux output, as well as providing long LED service life and ensuring less than 10% lumen depreciation at 50,000

<u>Surge Suppression</u> Standard 10kv surge suppressor provided with all fixtures.

BUG Rating B3 - U0 - G0

Finishing

All Ligman products go through an extensive finishing process that includes fettling to improve paint adherence.

UV Stabilized 4.9Mil thick powder coat paint and baked at 200 Deg C. This process ensures that Ligman products can withstand harsh environments. Rated for use in natatoriums.

Inspired by Nature Finishes
The Inspired by nature Finishing is a unique system of
decorative powder coating, Our metal decoration process can
easily transform the appearance of metal or aluminum product into a wood grain finish.

This patented technology enables the simulation of wood grain, and even marble or granite finish through the use of decorative powder coating.

The wood grain finish is so realistic that it's almost undistinguishable from real wood, even from a close visual inspection. The system of coating permeates the entire thickness of the coat and as a result, the coating cannot be removed by normal rubbing, chipping, or scratching.

The Coating Process
After pre-treatment the prepared parts are powder coated with a specially formulated polyurethane powder. This powder provides protection against wear, abrasion, impact and corrosion and acts as the relief base color for the finalized metal description.

The component is then wrapped with a sheet of non-porous film with the selected decoration pattern printed on it using special high temperature inks.

This printed film transfer is vacuum-sealed to the surface for a complete thermo print and then transferred into a customized oven. The oven transforms the ink into different forms within the paint layer before it becomes solid. Finally, the film is removed, and a vivid timber look on aluminum remains.

Wood grain coating can create beautiful wood-looking products of any sort. There are over 300 combinations of designs currently in use. Wood grains can be made with different colors, designs, etc.

Our powder coatings are certified for indoor and outdoor applications and are backed by a comprehensive warranty. These coatings rise to the highest conceivable standard of performance excellence and design innovation.

- Resistance to salt-acid room, accelerated aging
 Boiling water, lime and condensed water resistant
 Anti-Graffiti, Anti-Slip, Anti-Microbial, Anti-Scratch
 Super durable (UV restant)
- TGIC free (non-toxic)

Hardware

Provided Hardware is Marine grade 316 Stainless steel.

Anti Seize Screw Holes

Tapped holes are infused with a special anti seize compound designed to prevent seizure of threaded connections, due to electrolysis from heat, corrosive atmospheres and moisture.

Crystal Clear Low Iron Glass Lens

Provided with tempered, impact resistant crystal clear low iron glass ensuring no green glass tinge.

Optics & LED

Precise optic design provides exceptional light control and precise distribution of light. i FD CRI > 80

Lumen - Maintenance Life

L80 /B10 at 50,000 hours (This means that at least 90% of the LED still achieve 80% of their original flux)

Flexible column-mounted floodlighting and area luminaires. Sleek, angular, technical and powerful professional lighting solutions.

A slim wedge shaped pole mount area light with a variety of different distributions to suit all lighting designer's requirements. This luminaire has been designed to provide excellent light distribution patterns using a low wattage LED package. The result is excellent spacing to mounting height ratios, with a uniform lighting layout that meets code requirements using less energy.

The Vekter can be utilized to suit specific light patterns using the asymmetrical type II, III, IV and symmetrical lens optics, as well as variations of these for precise light distribution requirements. An example of this is using a combination of Type II & Type IV distribution optics inside the same fixture. Type V distributions in medium, wide, very wide & extra wide are also available.

These fixtures are adjustable, and can also be aimed as floodlights to provide focus lighting in specific areas, as well as facade lighting. This luminaire is suitable for most applications and complies to dark sky requirements when mounted in the horizontal position. Designed for lighting private roadways, car parks, exhibition areas, service stations and truck stops. Internal house side shields are available as an option.

Available with a selection of integral electronic and dimmable electronic drivers as well as a provision to install wireless lighting controls to integrate with building management systems. (WATT-ADJ) This luminaire is provided with a programmable driver so that specific wattage requirements can be achieved. These settings are done at the factory during assembly.

To meet International Dark Sky criteria, 3000k or warmer LEDs must be selected and luminaire fix mounted (+/- 15° allowable to permit leveling).

UVK-90011

Vekter 6 Double Head Streetlight



PROJECT DATE QUANTITY NOTE **TYPE** ORDERING EXAMPLE || UVK - 90011 - 2x37w - T2 - W30 - 02 - 120/277v - Options UVK-90011 **LAMP BEAM LED COLOR FINISH COLOR VOLTAGE** 2x37w LED T2 - Type II Distribution W27 - 2700K 🚇 01 - BLACK RAL 9011 120/277v 2x5073 Lumens T3 - Type III Distribution W30 - 3000K 🥮 02 - DARK GREY RAL 7043 Other - Specify T4 - Type IV Distribution W35 - 3500K 03 - WHITE RAL 9003 M - Medium 32° W40 - 4000K 04 - METALLIC SILVER RAL 9006 05 - MATTE SILVER RAL 9006 W - Wide 52° VW - Verv Wide 67° 06 - LIGMAN BRONZE EW - Extra Wide 117° 07 - CUSTOM RAL INSPIRED BY NATURE FINISHES SW01 - OAK FINISH SW02 - WALNUT FINISH SW03- PINE FINISH **ADDITIONAL OPTIONS DF - DOUGLAS FIR FINISH** CW - CHERRY WOOD FINISH DIM - 0-10v Dimming HSS - House Side Shield NW - NATIONAL WALNUT FINISH NAT - Natatorium Rated F - Frosted Lens SU01 - CONCRETE FINISH **WLC - Wireless Lighting Controls** OS - FSP Occupancy Sensor [See last page] SU02 - SOFTSCAPE FINISH GFCI - GFCI Box FSIR - Occupancy Sensor Remote Programmer [See last page] SU03 - STONE FINISH AMB - Turtle Friendly Amber LED SU04 - CORTEN FINISH

Occupancy Sensor

More Custom Finishes Available Upon Request

Consult factory for pricing and lead times



Pine



Mahogany











THERE IS AN ADDITIONAL COST FOR THESE FINISHES



Vekter Product Family



Vekter 16

- UVK-90032-4x54w-4x6954lm
- UVK-90031-4x37w-4x5143lm
 - UVK-20022-28w-3330lm
- Vekter 17 19.6' • UVK-20021-20w-2473lm

• UVK-20023-37w-5143lm

• UVK-20024-54w-6954lm

Vekter 18 - 19.6' Vekter 19 - 19.6'

- UVK-20032-2x28w-2x3330lm
- UVK-20031-2x20w-2x2473lm
- UVK-20033-2x37w-2x5143lm • UVK-20034-2x54w-2x6954lm
- Vekter 20 19.6'



HIGH/LOW/OFF PIR OUTDOOR PHOTO/MOTION SENSOR LFGMA IP66 - **Diegrand** Integrated photocell

LIGHTING

Ligman provides integrated photocell control using the wattstopper legrand FSP-221B. These units are installed inside the fixture housing with only the external lenses being visible



FSP-221B

Dimensions of Lens Options FSP-L2 dimensions FSP-L3 dimensions FSP-L7 dimensions

Product Overview

The FSP-221B is a family of passive infrared (PIR) outdoor sensors that raise or lower the electric lighting level to high, low or off based on motion and/or daylight contribution. Typically, once the sensor stops detecting movement and the time delay elapses, lights will first fade to low mode, and eventually switch off. When motion is detected, the sensor ramps the light level to high mode unless the daylight contribution is sufficient.

The integral photocell can also switch the lights on and off for dusk to dawn control, so that lighting remains on overnight even without motion detection.

The sensors control 0-10VDC or nondimming LED drivers or ballasts.

The low voltage FSP-201B may be used with dim-to-off drivers or ballasts.

Initial setup and subsequent sensor adjustments are made using a Wireless Handheld Configuration Tool (FSIR-100). This tool enables adjustment of sensor parameters including high/low mode, sensitivity, time delay, cut off and more.

The FSIR-100 can read current parameter settings, and stores up to six sensor parameter profiles to speed commissioning of multiple sensors.

Models

FSP-221B, 100-347 VAC

Specifications and Features

Three interchangeable lenses for mounting between 8' and 40'

Remote setup and adjustment with handheld wireless configuration tool

Adjustable high and low modes (high: 0 to 10V, low: off, 0 to 9.8V)

Adjustable time delay (30 seconds, 1 to 30 minutes)

Adjustable cut off delay (none, 1 to 59 minutes, 1 to 5 hours)

Adjustable sensitivity/service mode (low, med, max; on-fix, off-fix)

Adjustable setpoints: hold off setpoint (none, 1 to 250 fc, auto); photocell on/ off setpoint (1 to 250 fc)

Adjustable ramp and fade times (1 to

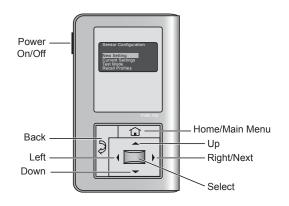
Operating temperature: -40°F to +167°F (-40°C to +75°C)

IP66 rated

Five year warranty

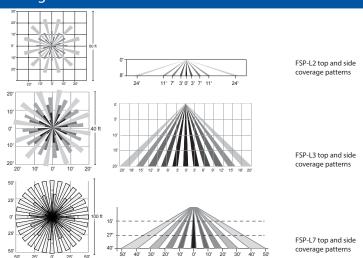
Factory Defaults

High mode: 10V Low mode: 1V Time delay: 5 minutes Cut off: 1 hour Setpoint: Disabled Sensitivity: Max Ramp up time: Disabled Fade down time: Disabled Photocell On/Off: Disabled



The FSIR-100 is a convenient handheld remote tool for sensor setting. Adjustable settings can be changed as needed for specific applications.

Coverage



Catalog #		Color	Description
	FSP-L2	White/Grey/Black/Brown The Trim color option will be selected to closest match fixture color. e.g. [Matte silver fixture - grey trim]	360° lens, maximum coverage 48′ diameter from 8′ height
	FSP-L3	White/Grey/Black/Brown The Trim color option will be selected to closest match fixture color, e.g [Matte silver fixture - grey trim]	360° lens, maximum coverage 40′ diameter from 20′ height
	FSP-L7	White/Grey/Black/Brown The Trim color option will be selected to closest match fixture color. e.g [Matte silver fixture - grey trim]	360° lens, maximum coverage 100′ diameter from 40′ height
	FSIR-100	Black	Remote Handheld Configuration Tool