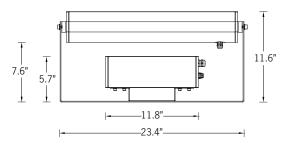
# UKWH-50022

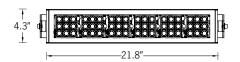
# KWH 9 Floodlight

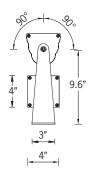


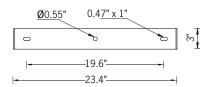


55w LED 3300-4226 Lumens IP65 • Suitable For Wet Locations IK07 • Impact Resistant Weight 30 lbs









**Mounting Detail** 

# Construction

#### <u>Aluminum</u>

Less than 0.1% copper content – Marine Grade 6060 extruded & LM6 Aluminum High Pressure die casting provides excellent mechanical strength , clean detailed product lines and excellent heat dissipation.

## Pre paint

8 step degrease and phosphate process that includes deoxidizing and etching as well as a zinc and nickel phosphate process before product painting.

Memory Retentive -Silicon Gasket

Provided with special injection molded "fit for purpose" long life high temperature memory retentive silicon gaskets. Maintains the gaskets exact profile and seal over years of use and compression.

## **Thermal management**

LM6 Aluminum is used for its excellent mechanical strength and thermal dissipation properties in low and high ambient temperatures. The superior thermal heat sink design by Ligman used in conjunction with the driver, controls thermals below critical temperature range to ensure maximum luminous flux output, as well as providing long LED service life and ensuring less than 10% lumen depreciation at 50,000 hours.

#### **Surge Suppression**

Standard 10kv surge suppressor provided with all fixtures.

### BUG Rating Contact Factory

### Finishina

All Ligman products go through an extensive finishing process that includes fettling to improve paint adherence.

# <u>Paint</u>

UV Stabilized 4.9Mil thick powder coat paint and baked at 200 Deg C.

This process ensures that Ligman products can withstand harsh environments. Rated for use in natatoriums.

#### **Hardware**

Provided Hardware is Marine grade 316 Stainless steel.

# **Anti Seize Screw Holes**

Tapped holes are infused with a special anti seize compound designed to prevent seizure of threaded connections, due to electrolysis from heat, corrosive atmospheres and moisture.

## **Crystal Clear Low Iron Glass Lens**

Provided with tempered, impact resistant crystal clear low iron glass ensuring no green glass tinge.

### Optics & LED

Precise optic design provides exceptional light control and precise distribution of light. LED CRI > 80

# <u>Lumen - Maintenance Life</u>

L80 /B10 at 50,000 hours (This means that at least 90% of the LED still achieve 80% of their original flux)

Clean, slim, surface wall fixtures with class leading performance.

The KWH luminaire provides a small profile luminaire with clean crisp lines and lateral expandability, maintaining a minimalistic uniform visual sideways appearance while offering a variety of lumen packages.

These luminaires have rotatable and interchangeable microVOS optics.

# Powerful, flexible and cost-effective family with vast array of technical optic choices.

A range of small profile, linear surface wall or ground mounted luminaires with options of upward or downward light distributions. Ideally suited to illuminate the wall and surfaces in front of wall and for light accents on vertical surfaces using high efficiency LED's. The KWH is suitable for indoor and outdoor applications and provides a clean, visually appealing solution for a small, unobtrusive surface mounted luminaire.

This luminaire is available in 3 different sizes utilizing microVos technology, meaning the ability to do Type I,II,III,IV & V distributions as well as hybrid distributions to suit the designer's requirements.

Using the microVos optics allows for very wide spacing to mounting height ratios, while still providing perfect uniformity and code compliant light levels.



# UKWH-50022

KWH 9 Floodlight



PROJECT				DA	TE
QUANTITY	Т	YPE	NOTE		
ORDERING EXAMPLE    UKWH - 50022 - 55w - M - RGBW30 - 02 - 120/277v - Options					
UKWH-50022					
	LAMP	BEAM	RGBW COLOR	FINISH COLOR	VOLTAGE
	55w LED 3300-4226 Lumens	N - Narrow 8° M - Medium 17° W - Wide 26° VW - Very Wide 65° E - Elliptical 43° x 11°	RGBW30 - Warm White 3200K RGBW40 - Neutral White 4000K RGBW65 - Cool White 6500K	01 - BLACK RAL 9011 02 - DARK GREY RAL 7043 03 - WHITE RAL 9003 04 - METALLIC SILVER RAL 9006 05 - MATTE SILVER RAL 9006 06 - LIGMAN BRONZE 07 - CUSTOM RAL	120/277v Other - Specify
ADDITIONAL OPTIONS					

DIM - 0-10v Dimming

IHSS- Internal House Side Shield

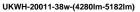
NAT - Natatorium Rated

F - Frosted Lens

# **KWH Product Family**









UKWH-30011-38w-(4280lm-5182lm)



UKWH-20021-57w-(6422lm-7778lm)



KWH 3 UKWH-30021-57w-(6422lm-7778lm)



UKWH-20001-19w-(2140lm-2591lm)





UKWH-50001-47w-(4874lm-5915lm) UKWH-50002-37w-(2201lm-2817lm)RGBW UKWH-50003-46w-(2920lm-3552lm)RGB+TW



UKWH-50011- 94w-(9748im-11830im) UKWH-50012-74w-(4402im-5634im)RGBW UKWH-50013-92w-(5840im-7104im)RBG+TW



UKWH-50021-70w-(7312lm-8873lm) UKWH-50022-55w-(3300lm-4226lm)RGBW UKWH-50023-69w-(4380lm-5328lm)RGB+TW



**KWH 10** 

UKWH-50031-140w-(13570lm-17087lm) UKWH-50032-110w-(6600lm-8452lm)RGBW UKWH-50033-138w-(8760lm-10658lm)RGB+TW



KWH 11

UKWH-50041-94w-(9046lm-11391lm) UKWH-50042-73w-(4401lm-5635lm)RGBW UKWH-50043-92w-(5840lm-7105lm)RGB+W



UKWH-50051-186w-(18093lm-22783lm) UKWH-50052-146w-(8802lm-11270lm)RGBW UKWH-50053-184w-(11680lm-14210lm)RGB+TW