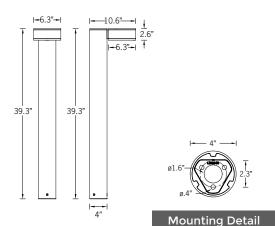
## Jet 57 Cylindrical Single Head Bollard





## 15w COB 1119 Lumens

IP65 • Suitable For Wet Locations IK08 • Impact Resistant (Vandal Resistant) Weight 12 lbs



## Construction

### <u>Aluminum</u>

Less than 0.1% copper content – Marine Grade 6060 extruded & LM6 Aluminum High Pressure die casting provides excellent mechanical strength , clean detailed product lines and excellent heat dissipation.

### Pre paint

deoxidizing and etching as well as a zinc and nickel phosphate process before product painting.

## Memory Retentive -Silicon Gasket

Provided with special injection molded "fit for purpose" long life high temperature memory retentive silicon gaskets.

Maintains the gaskets exact profile and seal over years of use and compression.

### Thermal management

I M6 Aluminum is used for its excellent mechanical strength and thermal dissipation properties in low and high ambient temperatures. The superior thermal heat sink design by Ligman used in conjunction with the driver, controls thermals below critical temperature range to ensure maximum luminous flux output, as well as providing long LED service life and ensuring less than 10% lumen depreciation at 50,000

<u>Surge Suppression</u> Standard 10kv surge suppressor provided with all fixtures.

## BUG Rating B1 - U1 - G0

## Finishing

All Ligman products go through an extensive finishing process that includes fettling to improve paint adherence.

UV Stabilized 4.9Mil thick powder coat paint and baked at 200 Deg C. This process ensures that Ligman products can withstand harsh environments. Rated for use in natatoriums.

<u>Inspired by Nature Finishes</u>
The Inspired by nature Finishing is a unique system of decorative powder coating. Our metal decoration process can easily transform the appearance of metal or aluminum product into a wood grain finish.

This patented technology enables the simulation of wood grain, and even marble or granite finish through the use of decorative powder coating.

The wood grain finish is so realistic that it's almost undistinguishable from real wood, even from a close visual inspection. The system of coating permeates the entire thickness of the coat and as a result, the coating cannot be removed by normal rubbing, chipping, or scratching.

After pre-treatment the prepared parts are powder coated with a specially formulated polyurethane powder. This powder provides protection against wear, abrasion, impact and corrosion and acts as the relief base color for the finalized metal

The component is then wrapped with a sheet of non-porous film with the selected decoration pattern printed on it using special high temperature inks.

This printed film transfer is vacuum-sealed to the surface for a complete thermo print and then transferred into a customized oven. The oven transforms the ink into different forms within the paint layer before it becomes solid. Finally, the film is removed, and a vivid timber look on aluminum remains

Wood grain coating can create beautiful wood-looking products of any sort. There are over 300 combinations of designs currently in use. Wood grains can be made with different colors, designs, etc.

Our powder coatings are certified for indoor and outdoor applications and are backed by a comprehensive warranty. These coatings rise to the highest conceivable standard of performance excellence and design innovation.

- Resistance to salt-acid room, accelerated aging
- Boiling water, lime and condensed water resistant
   Anti-Graffiti, Anti-Slip, Anti-Microbial, Anti-Scratch
- Super durable (UV resistant)

<u>Hardware</u> Provided Hardware is Marine grade 316 Stainless steel.

## Anti Seize Screw Holes

Tapped holes are infused with a special anti seize compound designed to prevent seizure of threaded connections, due to electrolysis from heat, corrosive atmospheres and moisture

## Crystal Clear Low Iron Glass Lens

Provided with tempered, impact resistant crystal clear low iron glass ensuring no green glass tinge.

Precise optic design provides exceptional light control and precise distribution of light.

<u>Lumen - Maintenance Life</u> L80 /B10 at 50,000 hours (This means that at least 90% of the LED still achieve 80% of their original flux)


Rounded and discrete bollard family. Sleek shallow cylindrical heads for single or double-sided exceptional optical performance and minimal footprint.

A cylindrical shape bollard that complement let family designed with downlight distribution with optimal visual comfort through the great glare control fulfilling dark sky criteria. Optional symmetrical and asymmetrical light distributions.

Ideally suited to illuminate walkways, as well as providing decorative light accents in parks and public spaces using high effi ciency LEDs The luminaire rated as CLASS I with integral driver. Color temperature 2700K, 3000K, 3500K and 4000K, LED CRI >80.

Die-cast aluminum housing with high corrosion resistance. Extruded aluminum column. Stainless steel fasteners in grade 316. Durable silicone rubber gasket and clear toughened glass. Housing is treated with a chemical chromatized protection before powder coating, ensuring high corrosion resistance.

To meet International Dark Sky criteria, 3000k or warmer LEDs must be selected.



# UJE-10573

Jet 57 Cylindrical Single Head Bollard



PROJECT					DATE
				·	
QUANTITY		TYPE	NOTE		
ORDERING EXAMPLE    UJE - 10573 - 15w - VW - W30 - 02 - 120/277v - Options					
			,		
UJE-10573					
	LAMP	BEAM	LED COLOR	FINISH COLOR	VOLTAGE
	15w COB	VW - Very Wide 74°	W27 - 2700K	01 - BLACK RAL 9011	120/277v
	1119 Lumens	<b>,.</b>	W30 - 3000K	02 - DARK GREY RAL 7043	Other - Specify
	mis Eumens		W35 - 3500K	03 - WHITE RAL 9003	Other Specify
			W40 - 4000K	04 - METALLIC SILVER RAL 9006	
				05 - MATTE SILVER RAL 9006	
				06 - LIGMAN BRONZE	
				07 - CUSTOM RAL	
		1		INSPIRED BY NATURE FINISHES	
				SW01 - OAK FINISH	
				SW02 - WALNUT FINISH	
ADDITIONAL OPTIONS				SW03- PINE FINISH	
				DF - DOUGLAS FIR FINISH	
NAT - Natatorium Rated				CW - CHERRY WOOD FINISH	THERE IS AN ADDITIONAL COST FOR THESE FINISHES
DIM - 0-10v Dimming				NW - NATIONAL WALNUT FINISH	
HGT - Custom Bollard Height				SU01 - CONCRETE FINISH	
AMB - Turtle Friendly Amber LE	ĒD			SU02 - SOFTSCAPE FINISH	
				SU03 - STONE FINISH	


## **More Custom Finishes Available Upon Request**







# **Jet Product Family**



## • UJE-10581-2x10w-2x1132lm

• UJE-10582-2x18w-2x2135lm • UJE-10583-2x15w-2x1119lm