





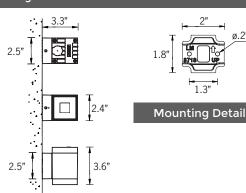




4w LED 222 Lumens

IP66 • Suitable For Wet Locations

IK08 • Impact Resistant (Vandal Resistant) Weight 1.7 lbs





Construction

Aluminum.
Less than 0.1% copper content – Marine Grade 6060 extruded & LM6 Aluminum High Pressure die casting provides excellent mechanical strength , clean detailed product lines and excellent heat dissipation.

Pre paint

8 step degrease and phosphate process that includes deoxidizing and etching as well as a zinc and nickel phosphate process before product painting.

Memory Retentive -Silicon Gasket

Provided with special injection molded "fit for purpose" long life high temperature memory retentive silicon gaskets. Maintains the gaskets exact profile and seal over years of use and compression.

Thermal management

I M6 Aluminum is used for its excellent mechanical strength and thermal dissipation properties in low and high ambient temperatures. The superior thermal heat sink design by Ligman used in conjunction with the driver, controls thermals below critical temperature range to ensure maximum luminous flux output, as well as providing long LED service life and ensuring less than 10% lumen depreciation at 50,000 hours.

<u>Surge Suppression</u> Standard 10kv surge suppressor provided with all fixtures.

BUG Rating B0 - U1 - G0

Finishing

All Ligman products go through an extensive finishing process that includes fettling to improve paint adherence.

UV Stabilized 4.9Mil thick powder coat paint and baked at 200 Deg C. This process ensures that Ligman products can Deg C. This process ensures that Ligman products ca withstand harsh environments. Rated for use in natatoriums.

The Inspired by nature Finishing is a unique system of decorative powder coating. Our metal decoration process can easily transform the appearance of metal or aluminum product into a wood grain finish

This patented technology enables the simulation of wood grain, and even marble or granite finish through the use of decorative

The wood grain finish is so realistic that it's almost undistinguishable from real wood, even from a close visual inspection. The system of coating permeates the entire thickness of the coat and as a result, the coating cannot be removed by normal rubbing, chipping, or scratching.

<u>The Coating Process</u>
After pre-treatment the prepared parts are powder coated with a specially formulated polyurethane powder. This powder provides protection against wear, abrasion, impact and corrosion and acts as the relief base color for the finalized metal

The component is then wrapped with a sheet of non-porous film with the selected decoration pattern printed on it using special high temperature inks.

This printed film transfer is vacuum-sealed to the surface for a complete thermo print and then transferred into a customized oven. The oven transforms the ink into different forms within the paint layer before it becomes solid. Finally, the film is removed, and a vivid timber look on aluminum remains

Wood grain coating can create beautiful wood-looking products of any sort. There are over 300 combinations of designs currently in use. Wood grains can be made with different colors, designs, etc.

Our powder coatings are certified for indoor and outdoor applications and are backed by a comprehensive warranty. These coatings rise to the highest conceivable standard of performance excellence and design innovation.

Added Benefits

- · Resistance to salt-acid room, accelerated aging Boiling water, lime and condensed water resistant
- Anti-Graffiti, Anti-Slip, Anti-Microbial, Anti-Scratch Super durable (UV resistant)
- · TGIC free (non-toxic)

Hardware

Provided Hardware is Marine grade 316 Stainless steel.

Anti Seize Screw Holes

Tapped holes are infused with a special anti seize compound designed to prevent seizure of threaded connections, due to electrolysis from heat, corrosive atmospheres and moisture.

Crystal Clear Low Iron Glass Lens

Provided with tempered, impact resistant crystal clear low iron glass ensuring no green glass tinge.

Optics & LED

Precise optic design provides exceptional light control and precise distribution of light. LED CRI > 80

<u> Lumen - Maintenance Life</u>

L80 /B10 at 50,000 hours (This means that at least 90% of the LED still achieve 80% of their original flux)

Square surface wall-mounted architectural range. Four sizes of square artistic precision with wide range of beam distributions.

A range of square outdoor IP66 wall sconce that meets both aesthetic and functional applications. This cubic wall sconce range is available with 4 different sizes, starting with a small 2.4" square profile at 3w, and increases proportionately to 3" at 11w, 4.5" at 21w and 5.5" square at 40w. This glare free luminaire is available in Narrow beam, Medium, Wide, Very Wide and Elliptical beam patterns.

This luminaire is engineered to meet harsh outdoor environments, as well as being able to be used as a decorative indoor product.

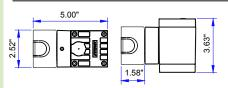
The Lador is provided with an integral driver and has accessories that include; dichroic color filters, linear spread lens, honeycomb louvres and anti-glare visors.

The Lador product family consists of; floodlights, wall sconces, ceiling mounted squares and cluster column event poles.

This luminaire is available with a natatorium rated coating.

To meet International Dark Sky criteria, 3000k or warmer LEDs must be selected and luminaire fix mounted (+/- 15° allowable to permit leveling).

Additional Options (Consult Factory For Pricing)



SCDT Surface Conduit Decorative Trim



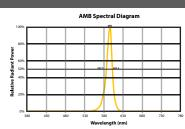


Linear Spread

Honeycomb

Anti Glare Viso

CITY OF FLAGSTAFF & TURTLE FRIENDLY COMPLIANT



Narrow-Spectrum Amber LEDs

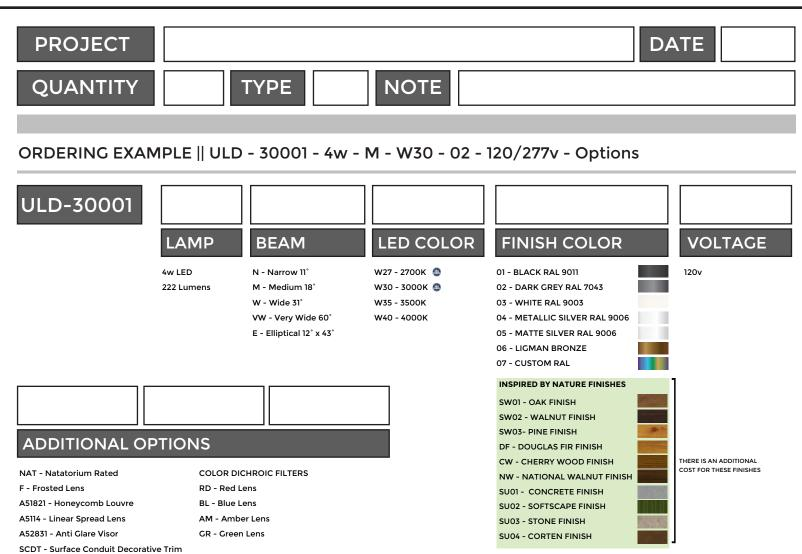
Peak wavelength between 585 & 595 nanometers and a full width of 50% power no greater than 15 nanometers.



Lador 5 Surface

AMB - Turtle Friendly Amber LED





More Custom Finishes Available Upon Request








Lador Product Family



- ULD-50001-3w-222lm
- · ULD-50002-4w RGBW-170Im



• ULD-50011-11w-904lm · ULD-50012-10w RGBW-520Im





Lador 9/32

• ULD-80001-3w-222lm

• ULD-80041-4w RGBW-170Im

- · ULD-50031-39w-3568lm
- ULD-50032-28w RGBW-1600lm



Lador 5/50

- ULD-30001-3w-222lm
- · ULD-30041-4w RGBW-170Im



- ULD-30051-10w RGBW-520Im

Lador 11/34

• ULD-80021-21w-1975lm

• ULD-80061-22w RGBW-1133lm



Lador 7/52

• ULD-30061-22w RGBW-1133lm

Lador 12/35



Lador 8/53

- ULD-30031-39w-3568lm
- ULD-30071-28w RGBW-1600Im



Lador 13/14/15

- ULD-80031-39w-3568lm • ULD-80071-28w RGBW-1600Im

 - ULD-20012-4x39w-4x3568lm [19.6'] ULD-20011-4x21w-4x1975lm [26.2'] ULD-20011-4x39w-4x3568lm [26.2']

- ULD-20011-4x21w-4x1975lm [13'] ULD-20021-4x39w-4x3568lm [13'] ULD-20012-4x21w-4x1975lm [19.6']



• ULD-50081-3w-222lm



Lador 10/33

- ULD-80011-11w-904lm
- ULD-80051-10w RGBW-520Im



Lador 1 TKM

• ULD-50041-3w-222lm



Lador 2 TKM

• ULD-50051-11w-904lm



Lador 21/43



Lador 22/44

• ULD-50101-21w-1975lm • ULD-50221-22w RGBW-1133lm



Lador 3 TKM

• ULD-50061-21w-1975lm

Lador 23

- -- WLLD-501111-399w-355689ht • ULD-50231-28w RGBW-1600lm
- Lador 36/38/40 • ULD-20031-4x22w RGBW-4x1133Im [13'] • ULD-20051-4x22w RGBW-4x1133lm [19.6'] • ULD-20071-4x22w RGBW-4x1133lm [26.2']

• ULD-50071-39w-3568lm

- Lador 37/39/41
- ULD-20041-4x28w RGBW-4x1600Im [13'] • ULD-20061-4x28w RGBW-4x1600lm [19.6'] • ULD-20081-4x28w RGBW-4x1600lm [26.2']