

LUMINAIRE SPECIFICATION

surfaces.

Physical Data Length: 11.57" Height: 10.3" Weight: 16.0 lbs

🗆 T6 CMH 150w 🕬 🖚

Beam Angle (Please Specify)

□ N - Narrow Beam: 12 Deg □ M - Medium Beam: 30 Deg

Voltage (Please Specify)

Lamp

UTA-30756

Tango 14 square wall down light

electronic control gear. Anodized high purity aluminum reflector.

Mounting plate for 3" and 4" junction box is provided with the fixture.

(For More Lamp options including LED, please Consult the Catalogue,

□ VN - Very Narrow Beam: 10 Deg □ W - Wide Beam: 40 Deg

Website or Contact The Ligman Lighting Factory)

Wall luminaires with a variety of reflectors and lamps with up and downward light distributions. Designed to illuminate the wall surface and for light accents on vertical

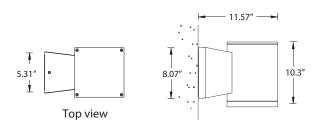
Low copper content die-cast aluminum housing and aluminum frame with integral anti-glare baffles. Stainless steel screws. Durable silicone rubber gasket and clear toughened glass. Single cable entry. Housing is treated with a chemical chromatized protection before powder coating, ensuring high corrosion resistance. Integral

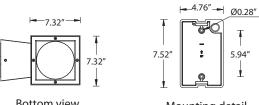
For horizontally mounted single lamp configurations a one piece multi directional anodized high purity aluminum reflector is used for up and down light distribution. Two lamp configurations use individual reflectors for up and down light distributions.

Head Office: Tel: 503-645-0500 Fax: 503-645-8100 7144 NW Progress Ct Hillsboro, Oregon 97124 www.ligmanlightingusa.com

IP65 : Suitable for Wet Locations IK10 : Impact Resistant (Vandal Resistant)







Bottom view



Mounting detail

Due to the continual improvements in LED technology data and components may change without notice.




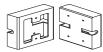
□ 120V □ 277V Other _ Options (Please Specify) □ F - Frosted Lens C - Clear Lens Color (Please Specify)

- □ 01-Black RAL 9011 □ 03-White - RAL 9003 □ 05-Matt Silver - RAL 9006
- □ 02- Dark Grey RAL 7043

□ VW - Very Wide Beam: 64 Deg

- □ 04 Metallic Silver RAL 9006
- □ 07- Custom RAL





- □ SCE Surface Conduit Entry Box □ 1/2" Conduit □ 3/4" Conduit
- HGT- Specify Custom Height _____





Ordering Example : UTA - 30756 - T6-150w - 120v - Options



PROJECT: DATE: TYPE: QUANTITY: NOTE: Ligman Lighting USA reserves the right to change specifications without prior notice, please contact factory for latest information.

