

LUMINAIRE SPECIFICATION

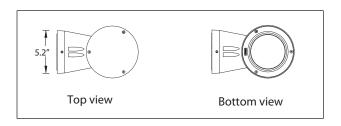
Head Office: Tel: 503-645-0500 Fax: 503-645-8100 7144 NW Progress Ct Hillsboro, Oregon 97124

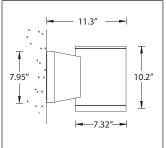
www.ligmanlightingusa.com

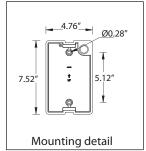
IP65: Suitable for Wet Locations

IK10: Impact Resistant (Vandal Resistant)











Ordering Example: UTA - 30394 - T6-70w - 120v - Options

UTA-30394

Tango 4 cylindrical wall down light

Wall luminaires with a variety of reflectors and lamps with up and downward light distributions. Designed to illuminate the wall surface and for light accents on vertical surfaces.

Low copper content die-cast aluminum housing and aluminum frame with integral anti-glare baffles. Stainless steel screws. Durable silicone rubber gasket and clear toughened glass. Single cable entry. Housing is treated with a chemical chromatized protection before powder coating, ensuring high corrosion resistance. Integral electronic control gear. Anodized high purity aluminum reflector.

For horizontally mounted single lamp configurations a one piece multi directional anodized high purity aluminum reflector is used for up and down light distribution. Two lamp configurations use individual reflectors for up and down light distributions. Mounting plate for 3" and 4" junction box is provided with the fixture.

Physical Data

Length: 11.3" Height: 10.2" Weight: 12.7 lbs

Lamp

□ T6 CMH 70w ====

(For More Lamp options including LED, please Consult the Catalogue, Website or Contact The Ligman Lighting Factory)

Beam Angle (Please Specify)

- □ VN Very Narrow Beam: 6 Deg □ W Wide Beam: 35 Deg
- □ N Narrow Beam: 12 Deg □ VW - Very Wide Beam: 60 Deg
- ☐ M Medium Beam: 26 Deg

Voltage (Please Specify)

- □ 120V
- □ 277V
- □ Other _

Options (Please Specify)

- □ F Frosted Lens
- □ C Clear Lens

Color (Please Specify)

- □ 01-Black RAL 9011
- □ 03-White RAL 9003
- □ 05-Matt Silver RAL 9006
- □ 06-Bronze RAL 6014
- □ 02- Dark Grey RAL 7043 □ 04 - Metallic Silver - RAL 9006
- □ 07- Custom RAL





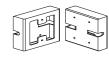








DATE: _



- □ SCE Surface Conduit Entry Box □ 1/2" Conduit □ 3/4" Conduit
- ☐ HGT- Specify Custom Height







PROJECT:

QUANTITY:

NOTE:

